
Narusawa Village, Yamanashi Prefecture GUIDE MAP




Come see a side of Mt. Juji that no one else knows about.



Welcome to the "Village at Mt. Fuji"

Experience enormous Mt. Fuii

Stretching from the sprawling northern base of Mt. Fuji to the area near the summit, Narusawa Village abounds with natural splendor. The area is home to fascinating, one-of-a-kind heritage sites that continue to showcase the history and romance of Mt. Fuji's creation. Among these sites is the Aokigahara Jukai Forest. This lava field has transformed into a fertile green forest overflowing with life. Come and enjoy the great natural power and mysteries of creation found within the shadow of magnificent Mt. Fuji



Vestiges of the Jogan Eruption

Over the course of repeated eruptions dating back to ancient times, Mt. Fuji created its own mountains and surrounding natural landscapes. The Fuji Five Lakes region was created when approximately 700 million cubic meters of lava erupted from the crater in 864 (Jogan 6), burying the massive lake Senoumi, which existed at that time, and dividing it into Lake Shojiko and Lake Saiko.

Present day Narusawa Village developed on top of this lava flow. The village contains numerous remnants of the eruption, including lava caves, lava tree molds, spiracles (tube forms from lava steam), lava rocks, and lava-formed rock walls.

Living Forest Aokigahara Jukai Forest

A Forest Growing Over Lava

An Enchanting

Approximately 30 square kilometers around, the sprawling Aokigahara Jukai Forest slowly grew out of lava deposited here during the Jogan eruption some 1,200 years ago. The giant Japanese cypress and hemlock trees date back over 300 years. The roots of the trees come up through the craggy lava. Lichens and moss cover the entire area. Mysterious scenes of overflowing life abound, like a true primeval forest.




Narushika:kun



Mysterious Forms Created by Mt. Fu

Narusawa Hyoketsu extends 21 meters underground, with two remains cold. The ancient walls of ice are two to three meters





Lava Tre Mold Process

Nature Path

This exploratory path allows you to view the lava caves, spiracles, and lava tree molds up close. With an observation point looking out across Mt. Fuji and fields of Mitsuba Tsutsuji (Azalea), you can easily interact with nature



\Let's Take a Walk!/ Narusawa Creation Park Michi-no-eki Narusawa (roadside rest and shopping area)

All of the charms of Narusawa Village concentrated in one place. juxtaposed perfectly by the magnificent view of Mt. Fuji. Touch, learn, and feel. Experience the village of Mt. Fuji!



Remnants of Trees Burned Down by Lava

The lava tree molds show traces of trees that were burned down and swallowed up by lava flow. The trees still remain within the lava. There are numerous varieties to be seen, including sunken formations, stone pillar formations, and horizontal formations. You'll recognize the shape of the preserved trees and see the patterns of their bark within the walls of lava. It's one of the rarest sights in the world. Many lava tree molds still remain, and 12 areas in the village have been designated as special natural monuments.





Narusawa Fujisan Museum & Fuji Epoch Hall

These facilities allow you to learn about Mt. Fuji's status as an active volcano, with hands-on lava exhibits, and a giant model of Mt. Fuji that will give you a clear look at the magma. Events are also held within the hall.

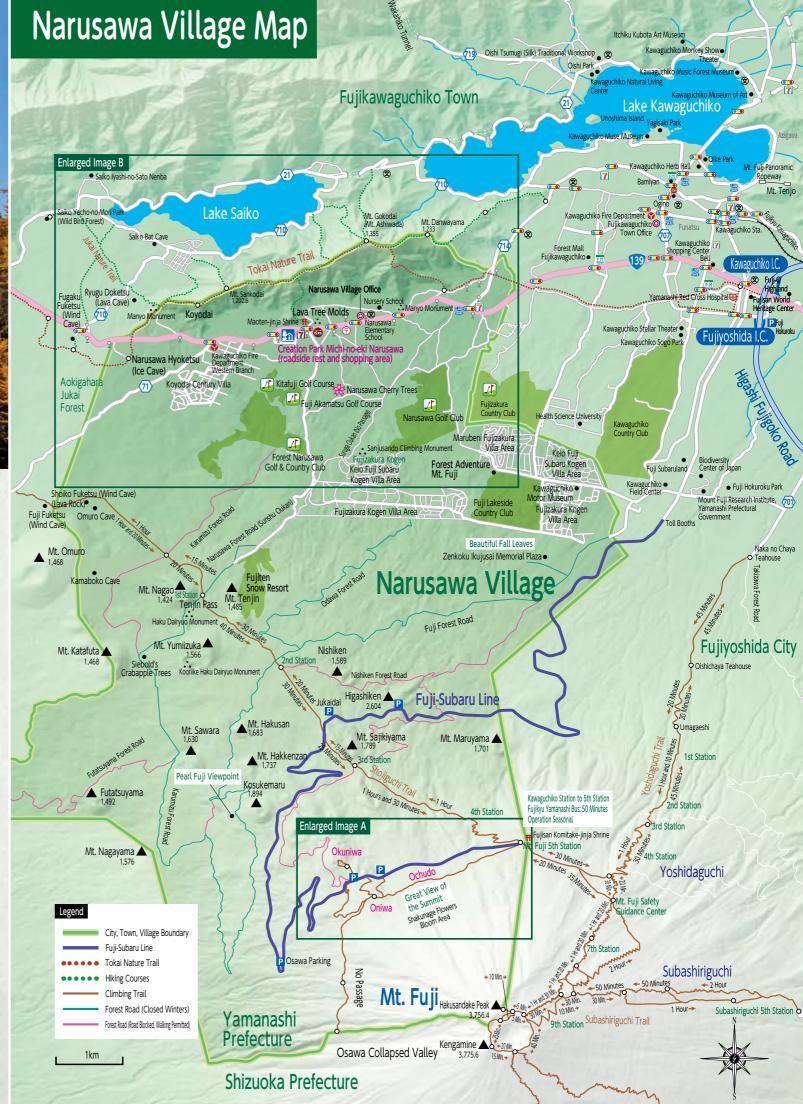


Michi-no-eki Narusawa JA Products Shop This popular spot is crammed with souvenirs, fresh seasonal vegetables and wild plants, including the area's specialty cabbage during the summer and fall season. Taste sweets and local cuisine at the adjacent cafe area.



Fuji no Meisui Spring Freshwater from Mt. Fuji springs up from 300 meters below ground. You are free to drink it or take home in a jug.





Enjoy a slightly different versio of Mt. Fuii!

Stunning Views Enjoyed from the Hillsides of Mt. Fuji



ers, you'll get a unique and expansive view of heaven and earth. Take in the stunning view above the clouds, which have been enjoyed in the past by practitioners of Shugendo and Fujiko, two ancient esoteric religions.

Okuniwa

9.9.

A Garden Created by Nature

This natural garden was created by an outpouring of lava. The Japanese hemlock and larch that grow here have shrunk in size from enduring the harsh conditions of wind and snow. The area is optimal for observing nature, with the remains of parasitic volcanic craters, wild bird baths, and more.





Stunning Views of Tree Line

Crystallized lava called scoria stretches out before your eyes, covering the mountain's vast surface and summit. Japanese larch and other shrubs grow from the small craters that dot the landscape. The views during autumn are magnificent. The entire area is dyed in gold and yellow hues.



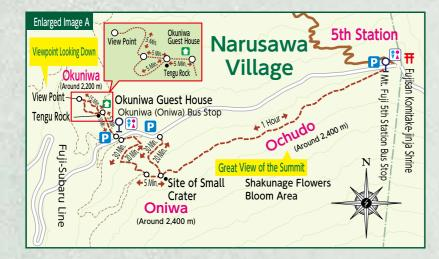
Pilgrimage Path

A path around Mt. Fuji was carved out when the area was a

sacred site in the Shugendo religion. A portion of it has been

maintained as a comfortable trekking course. The birch and

Ochudo (







Lingonberries (Best June through Septe

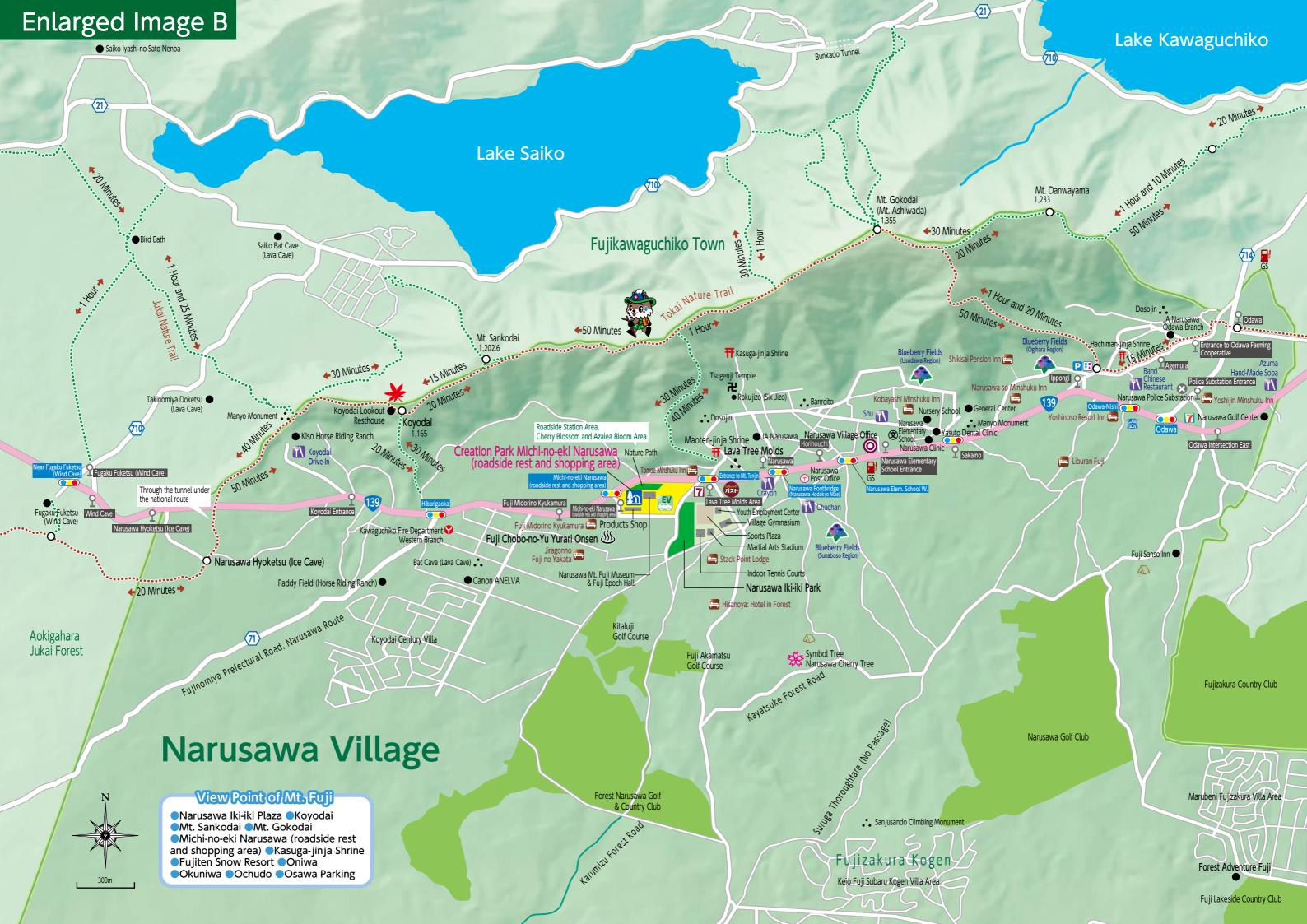


Ondate Flower Benibanaichivakuso Flower (Best July through August) (Best in July)

You can also

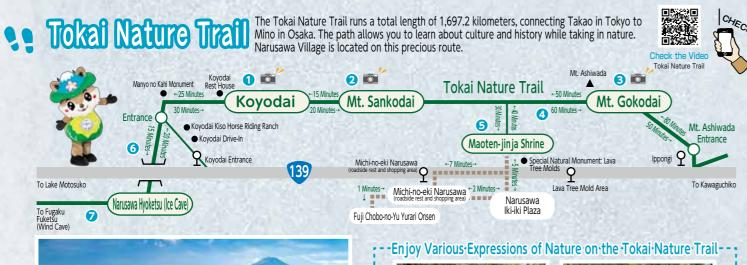
enjoy viewing

lpine plants!



A Forest Valley with Abundant

Lave Fun & Be Healed





 Koyodai Majestic Mt. Fuji looms over Aokigahara Jukai Forest. Its enormous panoramic view stretches across the region. The view during the autumn is particularly stunning.



2 Mt. Sankodai

This observation point looks across Lake Shojiko, Lake Saiko, and Lake Motosuko. The view of Mt. Fuji and the Misaka mountain range is also beautiful.



Mt. Gokodai

This spot has long offered spectacular views overlooking the Fuji Five Lakes area. Take a rest at the observation point, which is made from rounded logs.



4 Ridgeline Nature Trail This hiking path connects Mt. Gokodai, Mt. Sankodai, and Mt. Koyodai. The moderate up-and-down makes for a comfortable journey.



6 An Expansive Broad-Leaved Forest Aokigahara Jukai Forest Sunlight penetrates through the broad-leaved forest. New greenery arrives at the beginning of summer, while fall creates a world full of life.

Autumn Leaf Viewing: End of October to Beginning of November







Fuji Chobo-no-Yu Yurari Onsen

A one-minute walk from Michi-no-eki Narusawa. In addition to 16 extravagantly designed bathing areas overlooking majestic Mt. Fuji, this day spa onsen has private rooms where you can enjoy local cuisine. Take a soak, relax, and sooth yourself in the outdoor bath while gazing out at Mt. Fuji. Fuji Chobo-no-Yu Yurari Onsen 20555-85-3126







Food Delivered via Model Train

Horseback Riding

Golf

Three authentic long courses and three short courses. Hitting balls towards Mt. Fuji while taking in the fresh natural air is a feeling unlike any other.



Play in Narusawa Village!

usawa Tourism

Take a horseback ride in the great outdoors while gazing at majestic Mt. Fuji. Beginners are welcome to participate at Koyodai Kiso Horse Riding Ranch and Paddy Field.





tunnel of autumn leaves.









During the Edo period, tolls were collected throughout what was then known as the Kai and Suruga region.



The carvings in the main hall can't be missed. A small shrine sits behind the main hall.

Eniov nature in this expansiv grassy plaza that looks out across Mt. Fuji.

There are numerous lava tree molds of various sizes throughout the area. You can observe them up close.

A lush primeval forest with a moss-covered

Getting There from Maoten-jinja Shrine

A 7-minute walk from Michi-no-eki Narusawa

(roadside rest and shopping area). Go through the back of the shrine to the hiking trail.

Convenient access to the Tokai Nature Trail.



Fujiten Snow Resort

Replete with seven ski and snowboard courses that can be enjoyed by both beginners and experts, along with a sledding slope for families. Between spring and fall, the resort opens up to a wide variety of outdoor sports, including summer skiing and mountain biking. Fujiten Snow Resort ☎0555-85-2000



Summer Slopes

Forest⁷Adventure

Japan's largest adventure park looks out across the forest. Take an aerial walk, where you'll feel like Tarzan flying through the trees.



Mountain Biking

i-iki Par

An expansive grassy plaza. With play equipment like slides and swings, benches and a gazebo, you can relax while looking out at Mt. Fuji.



Hours 9:00 a.m. to 5:00 p.m. (Open Daily) 500 Yen for Elementary School Age and Up, 200 Yen for Those Under Elementary School Age

Mid July to Early August



Sightseeing Inquiries

Narusawa Village Tourism Association · · · **285-3900** (Michi-no-eki Narusawa Information)

Fuji Five Lakes Region Sightseeing Inquiries

Fujigoko Tourism Association · · · 22-7102

Tourist Facilities

Michinoeki Narusawa (roadside rest and shopping area) ••• \$\pi 85-3900 Narusawa Mt. Fuji Museum ••• \$\pi 20-5600 Narusawa Hyoketsu (Ice Cave) ••• \$\pi 85-2301

Onsen (Hot Spring)

Fuji Chobo-no-Yu Yurari Onsen · · · 285-3126

Blueberry Picking

Narusawa Village Blueberry Production Union Okihara Region ···· **2080-6542-1644** Usudawa Region ··· **2090-5565-0074** Sunahoso Region ·· **2090-4175-2104**

Athletics

Forest Adventure Fuji · · · 2090-3345-0970

Ski Resorts

Fujiten	Snow	Resort	••••	285-2000
---------	------	--------	------	-----------------

Horseback Riding

Paddy Field (Horse Riding Ranch) · · · **285-3274** Mt. Koyodai Kiso Horse Riding Ranch · · · **285-3138**

Golf Courses

Narusawa Golf Club ······ 285-3611
Fuji Lakeside Country Club · · · · · · 286-3111
Forest Narusawa Golf & Country Club ···· ☎85-5200
Fuji Akamatsu Golf Course (S) · · · · 285-2925
Kitafuji Golf Course (S) ······ \$\$85-2870
Narusawa Golf Center (Practice Area) \cdots $285-2123$

Tourist Shops

Michi-no-eki Narusawa JA Products Shop · · · **285-3366** Mt. Koyodai Drive-In · · · · · **285-2356**

Dining

Michi-no-eki Narusawa Cafe · · · 285-3364
Crayon Restaurant ······ 285-2473
Banri Chinese Restaurant ···· \$\$25-2665
Azuma Hand-Made Soba····· 285-3833
Shu ····· ☎090-1470-3524
Chuchan · · · · · · · · 285-2864

Accommodations

Fuji Midorino Kyukamura \cdots 🕿 85-2236	,
Yoshinoso Resort Inn ······ 285-2260)
Narusawa-so Minshuku Inn \cdots 🕿 85-2229	,
Kobayashi Minshuku Inn \cdots 🕿85-2441	
Tomoe Minshuku Inn ······ ☎85-2047	,
Yoshijin Minshuku Inn · · · · · · 285-355 5	5
Hisanoya: Hotel in Forest \cdots 🕿 85-3155	5
Jiragonno Fuji no Yakata \cdots 🕿85-3818	5
Shikisai Pension Inn · · · · · · · 285-399 3	\$
Liburan Fuji · · · · · · · · · · · · · • • • • • •	,
Stack Point Lodge · · · · · · · · 285-3144	ŀ
☎ 090-1844-1500)

Camp Sites

Fuji Mangan Village Family Camp Site • • •	28-6005
Romannomori Camping Ground · · ·	2 85-2022

High Speed Bus, Chuo High Speed Bus

Fujikyu Yamanashi Bus······ 272-6877
Fujikyu Call Center ······ 273-8181
Fujikyu Highway Bus Reservation Center •• 272-5111
Keio Highway Bus Reservation Center · · ☎03-5376-2222

Railway

Fuji Kyuko Kawaguchiko Station · · ☎72-0017 Fuji Kyuko Mt. Fuji Station · · ☎22-7133

Taxis

Fujikyu Yamanashi Hired Cars •• 22-1800)
Yoshida Taxi · · · · · · · · · · · · · · · ☎73-199 9	,
Ibishi Taxi · · · · · · · · · · · · · · · · · •	,

Road Information

Chuo Expressway ···· ☎050-3369-6764
Tomei Expressway ···· ☎050-3369-6763
Higashi Fujigoko Road 🕿 22-6719

Climbing Mt. Fuji

Fujiyoshida Tourism Promotion Association · • 21-1000
Mt. Fuji 5th Station General Management Center •• 872-1477
Fuji-Subaru Line ····· \$\$72-0572
Fuji Hokuroku \$72-9900
(Mt. Fuji Parking)

Police and Emergency Services

Fujiyoshida Police Station · · · 22-0110
Narusawa Police Substation · · · 285-2110
Fujigoko Fire Department… 22-0119

Consider supporting Narusawa Village.

With the Hometown Tax, you can contribute money to your preferred local municipality.



[Applications] Narusawa Village Office, Planning Division [Inquiries] **2**0555-85-2312

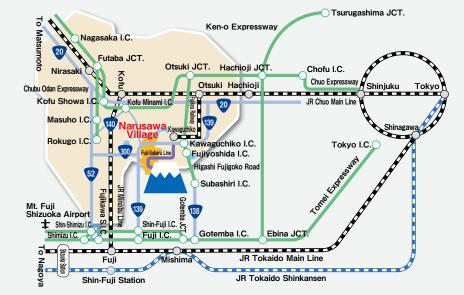
For details, please see the Narusawa Village website.



Narushika-kun Narusawa Village's Mascot

Narushika-kun was created in October

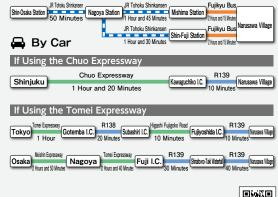
Varusinka-kui was Created in October 2015 as Narusawa Village's mascot to represent the village. Based on a local beast, the serow, Narushika-kun has a stomach that resembles cabbage (a local specialty) and a Mt. Fuji-shaped hat that blooms with azaleas.



ACCESS

By Train and Bus

Shinjuku Station I Hour and 25 Virutes Otsuki Station 50 Minutes Kawaguchiko Station 25 Minutes Virutes Virute



Narusawa Village Planning Division 20555-85-2312

